RUTGERS

Camden

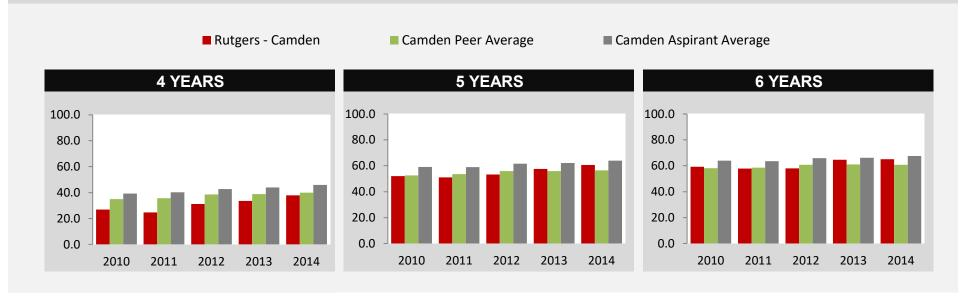
Newark

New Brunswick

Back to Dashboard Menu

RUTGERS UNIVERSITY AND PEER INSTITUTIONS 4-YEAR, 5-YEAR, 6-YEAR GRADUATION RATES* BACHELORS OR EQUIVALENT FIRST-TIME, FULL-TIME DEGREE-SEEKING STUDENTS FALL 2010 - FALL 2014 ENTERING COHORTS

CAMDEN



*GRS Graduation Rates are based on an adjusted cohort and may not match other graduation rate reporting. Source: Graduation Rate Survey (GRS), Integrated Postsecondary Education Data System (IPEDS)

RUTGERS

Camden

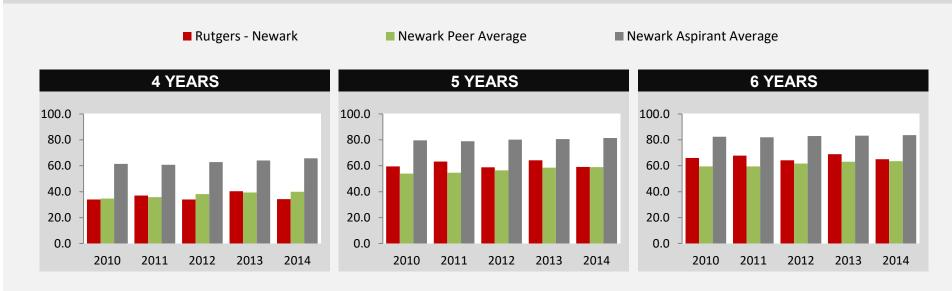
Newark

New Brunswick

Back to Dashboard Menu

RUTGERS UNIVERSITY AND PEER INSTITUTIONS 4-YEAR, 5-YEAR, 6-YEAR GRADUATION RATES* BACHELORS OR EQUIVALENT FIRST-TIME, FULL-TIME DEGREE-SEEKING STUDENTS FALL 2010 - FALL 2014 ENTERING COHORTS

NEWARK



*GRS Graduation Rates are based on an adjusted cohort and may not match other graduation rate reporting. Source: Graduation Rate Survey (GRS), Integrated Postsecondary Education Data System (IPEDS)

RUTGERS

Camden

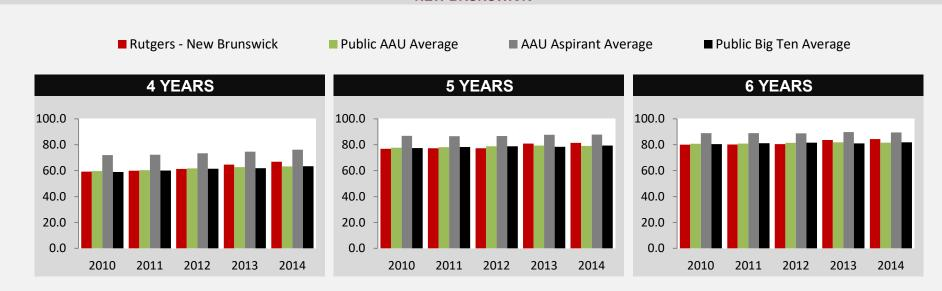
Newark

New Brunswick

Back to Dashboard Menu

RUTGERS UNIVERSITY AND PEER INSTITUTIONS 4-YEAR, 5-YEAR, 6-YEAR GRADUATION RATES* BACHELORS OR EQUIVALENT FIRST-TIME, FULL-TIME DEGREE-SEEKING STUDENTS FALL 2010 - FALL 2014 ENTERING COHORTS

NEW BRUNSWICK



*GRS Graduation Rates are based on an adjusted cohort and may not match other graduation rate reporting. Source: Graduation Rate Survey (GRS), Integrated Postsecondary Education Data System (IPEDS)